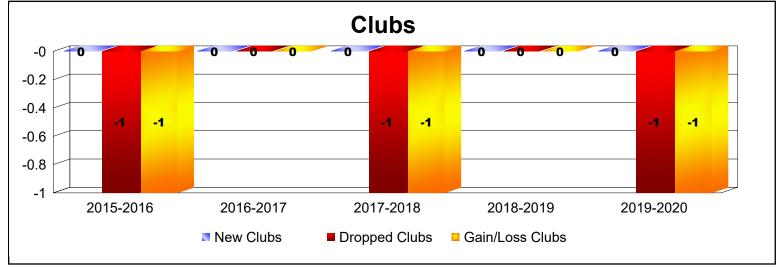
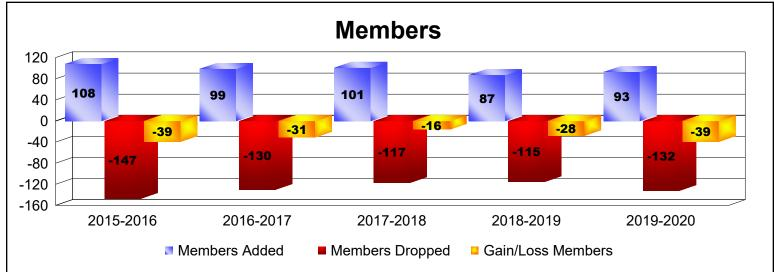
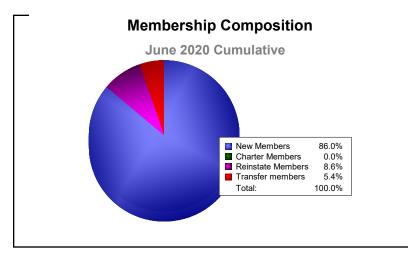
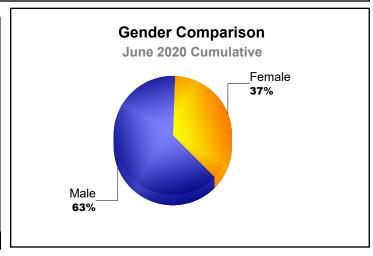
District 6 W As of June 2020 Cumulative

| Year | New Clubs | Dropped Clubs | Gain/ Loss Clubs | New Members | Charter Members | Reinstate Members | Transfer Members | Total Member Added | Total Members Dropped | Gain/ Loss Members |
|-----------|--------------|------------------|------------------------|----------------|--------------------|----------------------|---------------------|--------------------------|-----------------------------|--------------------------|
| 2015-2016 | 0 | -1 | -1 | 85 | 0 | 5 | 18 | 108 | -147 | -39 |
| 2016-2017 | 0 | 0 | 0 | 92 | 0 | 6 | 1 | 99 | -130 | -31 |
| 2017-2018 | 0 | -1 | -1 | 87 | 0 | 6 | 8 | 101 | -117 | -16 |
| 2018-2019 | 0 | 0 | 0 | 72 | 0 | 10 | 5 | 87 | -115 | -28 |
| 2019-2020 | 0 | -1 | -1 | 80 | 0 | 8 | 5 | 93 | -132 | -39 |
| Average | 0 | -1 | -1 | 83 | 0 | 7 | 7 | 98 | -128 | -31 |









MBR0065 Page 1 of 1 7/7/2020 3:49:03AM